Interactor Training

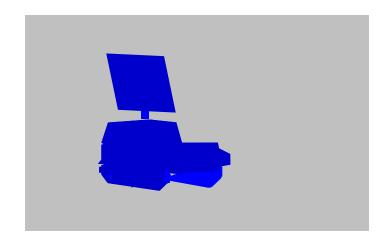
Module 12
WEAPON LOCATING RADAR
vA13.000

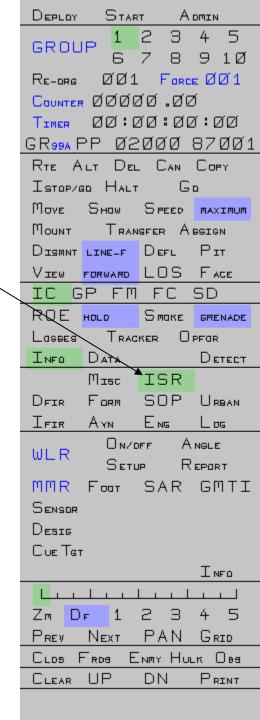
WEAPON LOCATING RADAR

ISR Sub-menu

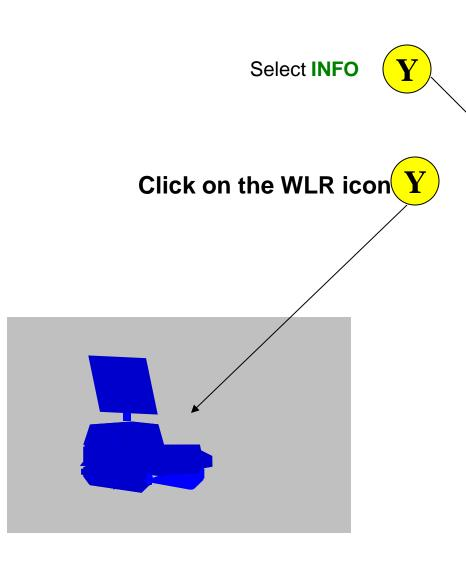
Select ISR





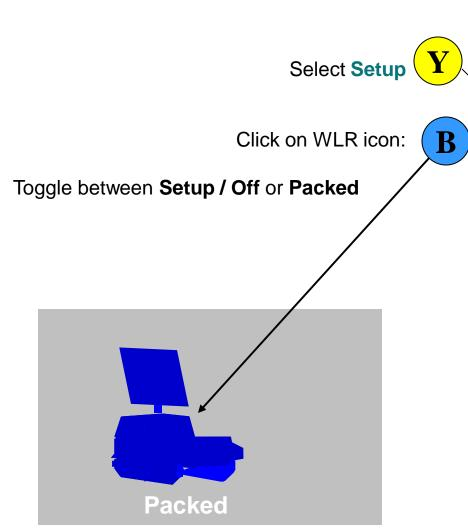


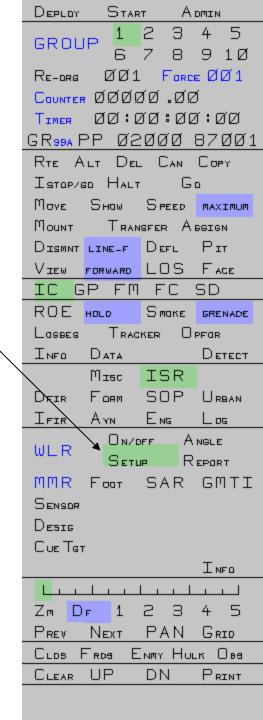
ISR Info



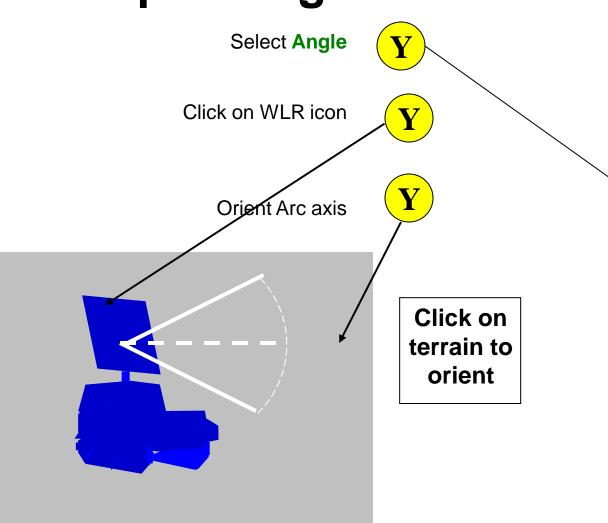
START ADMIN DEPLOY GROUP 001 Force ØØ1 RE-DRG COUNTER ØØØØØ .ØØ 00:00:00:00 GR99APP Ø2ØØØ 87ØØ1 RTE ALT DEL CAN COPY ISTOP/GD HALT SPEED MAXIMUM Моимт TRANSFER ABSIGN DEFL DISMNT LINE-F LOS FORWARD GP FM FC SD ROE HOLD Smoke GRENADE TRACKER Oppor Lasses Dетест DATA INFO ISR Misc DEIR SOP FORM URBAN ENG IFIR Ayn Los ON/DEF ANGLE WLR SETUP REPORT SAR GMTI MMR Foot) SENSOR Desig CUE TGT INFO PAN GRID Next CLDS FRDS ENMY HULK OBS UP DN PRINT CLEAR

WLR Setup/Packed



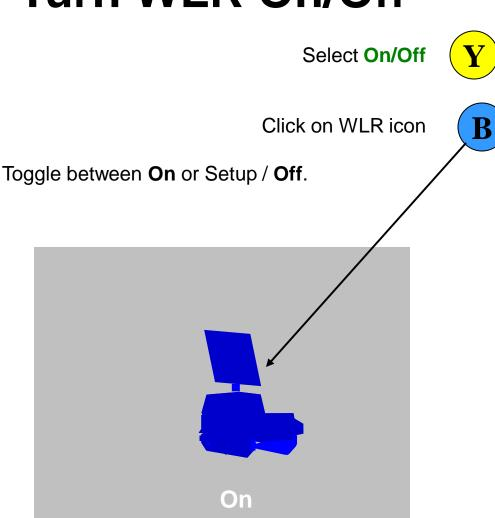


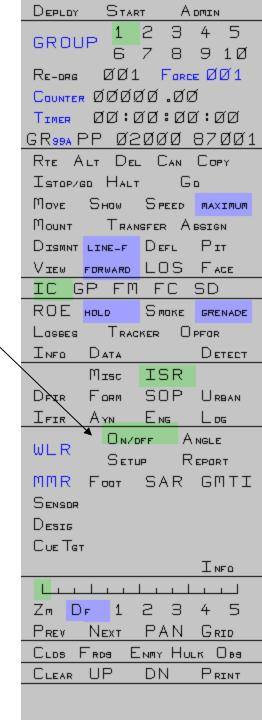
WLR Orient Operating Arc



START ADMIN DEPLOY GROUP 001 - Farce ØØ1 RE-DRG COUNTER ØØØØØ .ØØ 00:00:00:00 GR99APP Ø2ØØØ 87ØØ1 RTE ALT DEL CAN COPY ISTOP/GD HALT Speed MAXIMUM Моинт TRANSFER ABSIGN DISMNT LINE-F DEFL VIEW FORWARD LOS GP FM ROE HOLD Smake GRENADE OPEGR TRACKER DETECT MISC ISR URBAN FORM SOP DFIR IFIR ANGLE ON/DEF WLR SETUP REPORT SAR GMTI SENSOR Desig CUE TGT INFO PAN GRID Next CLDS FRDS ENMY HOLK OBS UP PRINT CLEAR DN

WLR Turn WLR On/Off





WLR Alert Message


If a WLR icon is 'Set up' and 'On' and a detection occurs:

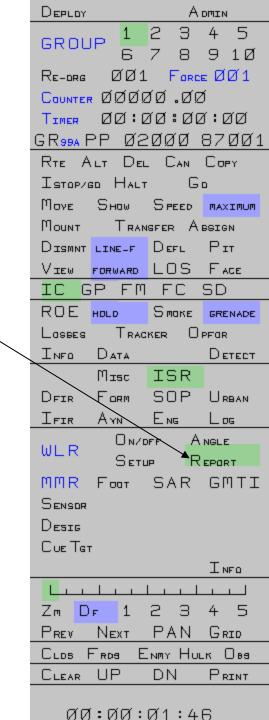
- A white circle is displayed around the detecting icon
- An Alert Message is displayed at the base of the display

screen



WLR Icon Status/Detection Report





00:00:02:56	Siring point Aim Range	71
00:00:03:00 00:00:02:57 00:00:02:30 6	55HCV65173972 55HCV48913124 18.3km 55HCV62024442 55HCV48883105 18.7km 55HCV65223974 55HCV48943131 18.3km	
00:00:02:31 6 00:00:02:33 6	55HCV62044442 55HCV48853102 18.8km 55HCV64514103 55HCV56963745 8.4km	
00 : 00 : 02 : 11 6 00 : 00 : 01 : 37 6-	55HCV64524108	
MM-MMX 01:14 6	55HCV63174253 55HCV60794031 3.3km	so e e e e e e e e e e e e e e e e e e e

QUESTIONS?

FINAL QUESTIONS?